



PRODUCT

OVERVIEW __



SIMPLEST LIGHTING CONTROLS EVER MADE!

• Easy to specify • Quick to set up • Simple to use

Lumos Controls is the world's simplest smart lighting control that allows you to create exceptional lighting experiences for smart enterprises. The ecosystem features controllers, sensors, switches, gateways, and analytical dashboards to set up basic to advanced smart controls. Lumos Controls offers you the freedom to decide what to achieve and how to grow and step into a sustainable future.



Lighting controls simplified

Simple connected smart-lighting controls that you can set and forget



Save time, money and resources

Save more on your energy bills, avail rebates, reduce labor cost, and installation time



Effortless code compliance

Make you easily comply with building energy codes and standards



Be in control of your building data

Generate detailed analytical reports on energy utilization, occupancy patterns, emergency monitoring, and device usage

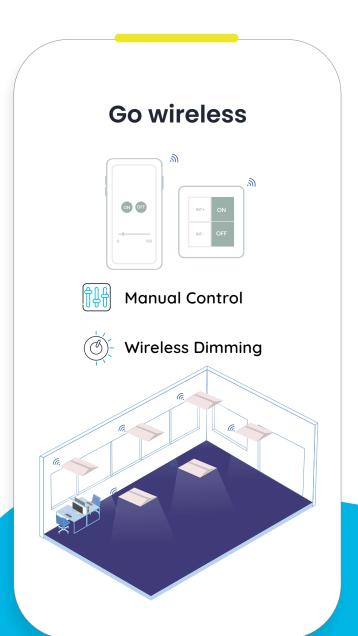


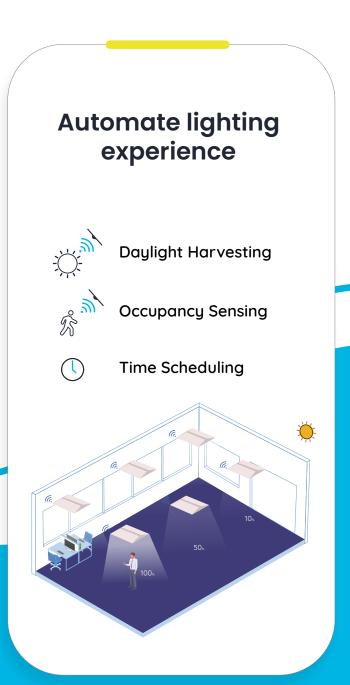
Green building initiatives

Give life to your green building and ESG initiatives through lighting

Choose smartness to simplify every stage of your journey

Our lighting control ecosystem is an end-to-end solution for every step of your smart lighting journey: starting with a simple switch and controller while gaining more benefits through automation. This ecosystem gradually contributes to green building and ESG initiatives through savings on resources, time, and money.



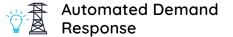


Grow seamless



Green building











Lumos controls offers an easy-to-use mobile app to simplify and redefine smart lighting experience for enterprises. The app can easily configure and control individual/group devices, invoke scenes, and schedule device operations.

Commission

Commission at scale

- Control

Controlling individual/group of devices conveniently

Update

Always up-to-date with OTA upgrades and security features



Configuration

Easy and quick configuration of multiple devices

Automation

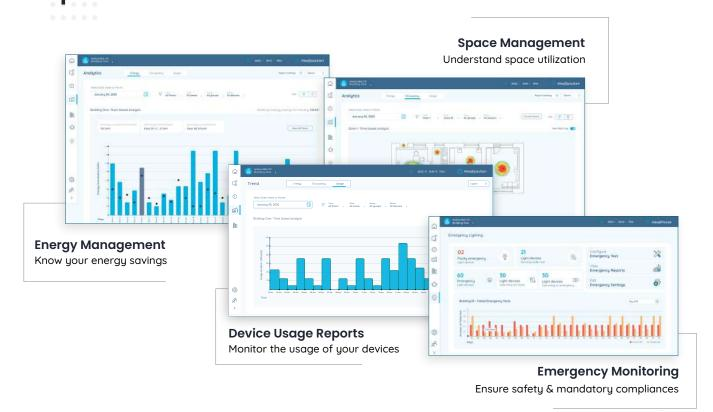
Automate lighting with sensor association and scheduling

Maintain

Quick troubleshooting and replacement of devices in your lighting network

Analytical Reports

Get reports to plan your next course of action!



Device Portfolio

CONTROLLERS









SWITCHES

SENSORS





Microwave motion &

Cyrus F DC powered fixture mount dual channe dimming motion &

Cyrus C

EMDCB Bluetooth low energy DC powered fixture nount dual channel motion detector and dimming motion & light level sensor



PSC-BL-I-FM-DC0-BLE-WS Bi-level PIR occupancy



REPEATER

GATEWAY



Ldrive 32W Ldrive 42W

Constant current wattage selectable tunable LFD driver

tunable LFD driver

Constant current wattage selectable



SMART LED DRIVERS

Dual channel

constant current

LED driver

Ldrive 36W Ldrive 60W

Dual channel

constant current

LED driver

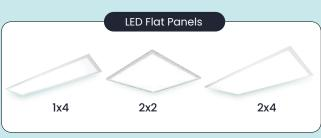


50W LED driver with

SMART FIXTURES



MODULE





Applications

Education

Healthcare

Offices

Hospitality

Retail

Warehouse

Manufacturing

Museums

Religious Center











































Corporate Office

20321 Lake Forest Dr D6 Lake Forest, CA 92630 +1 949-397-9330 www.lumoscontrols.com Follow us on



For enquiries sales@wisilica.com