



# Iris E

**Edge Gateway** 













#### **Product overview**

Lumos Controls Iris E facilitates the data flow between multiple Lumos controls BLE mesh networks and a BMS. It helps to set up two-way communication between the BMS and Lumos controls mesh networks. This enables Lumos Controls devices to respond to commands from the BMS system and BMS components like HVAC to respond to triggers from Lumos Controls sensors

# **Specifications**

#### **Electrical**

Specifications	Value
Input voltage	5VDC
Input current	ЗА

#### Mechanical

Specifications	Value	Remarks
Dimensions	3.93 x 3.25 x 1.28in (100 x 82.7 x 32.5mm)	LxWxH
Net weight	143gm(5.04oz)	
Case material	SS	


#### **Environmental**

Specifications	Value
Operating temperature	0 to 50°C (32 to 122°F)
Case temperature	50°C (122°F)
Relative humidity	20-90%

#### **Features**

- Supports two-way communication between Lumos Controls Mesh networks and BMS
- Connects multiple Lumos Controls gateways to the BMS
- Network connectivity for Iris E can be established using Wi-Fi or ethernet
- Supports 2.4 and 5GHz Wi-Fi bands

# Interface description





Ethernet LED color	Indication
Yellow	Initiating connection with network
Green	Data transfer

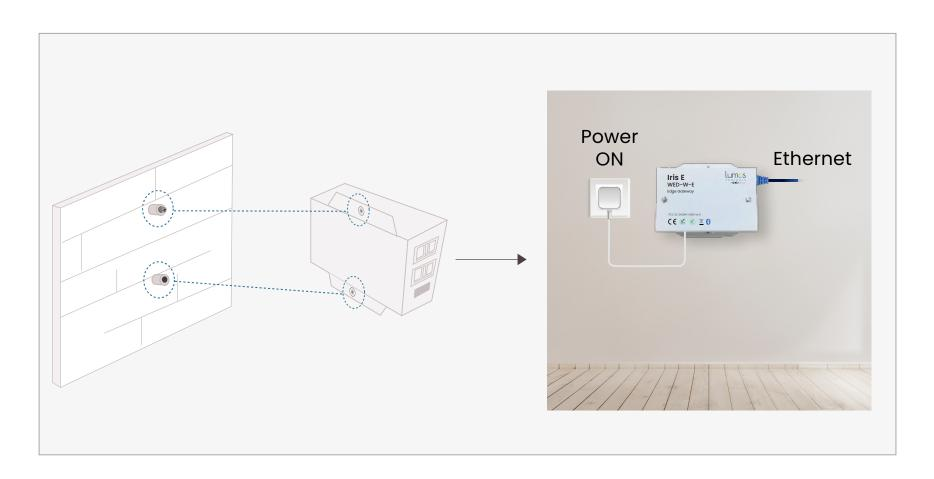
### Light Blinking pattern

The light blinking status enables users to know the current state of the device.



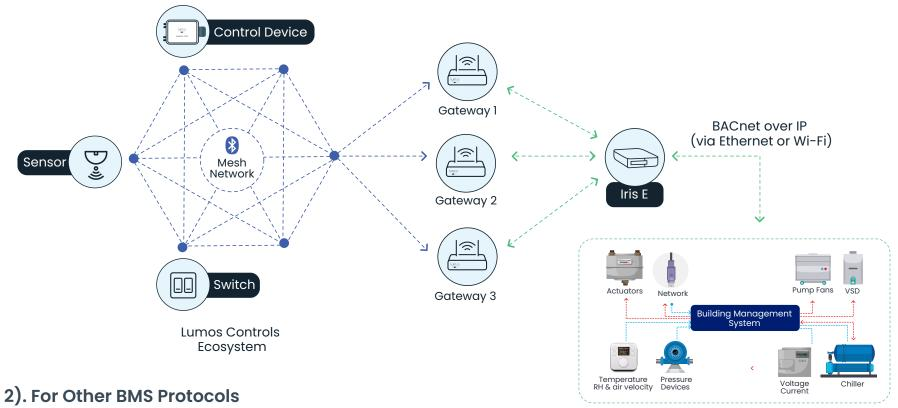
Iris E State	LED pattern	
Initializing	Solid ON	
Configuration Mode	100ms ON 100ms OFF	
Unconfigured/Invalid configuration	500ms ON 500ms OFF	
Waiting for IP	lsec ON lsec OFF	
Time not configured	3sec ON 3sec OFF	
Critical Error	Fast blink	
Device Ready to use	5sec ON 5sec OFF	

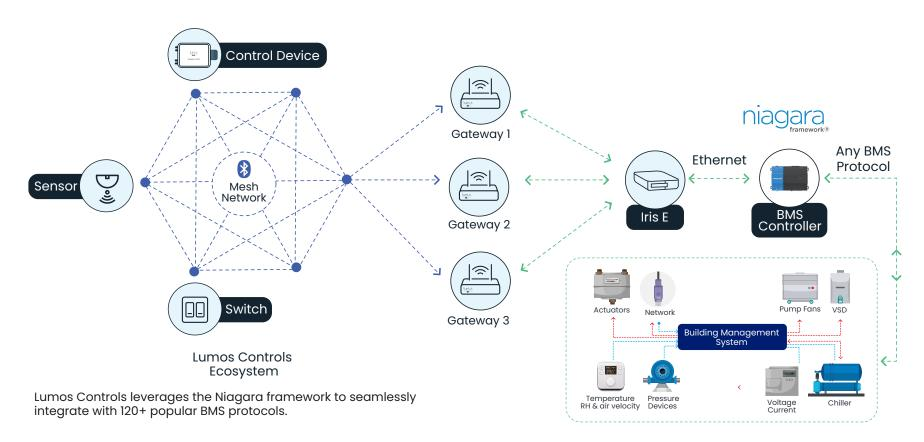
# Installation



# **Lumos Controls BMS integration**

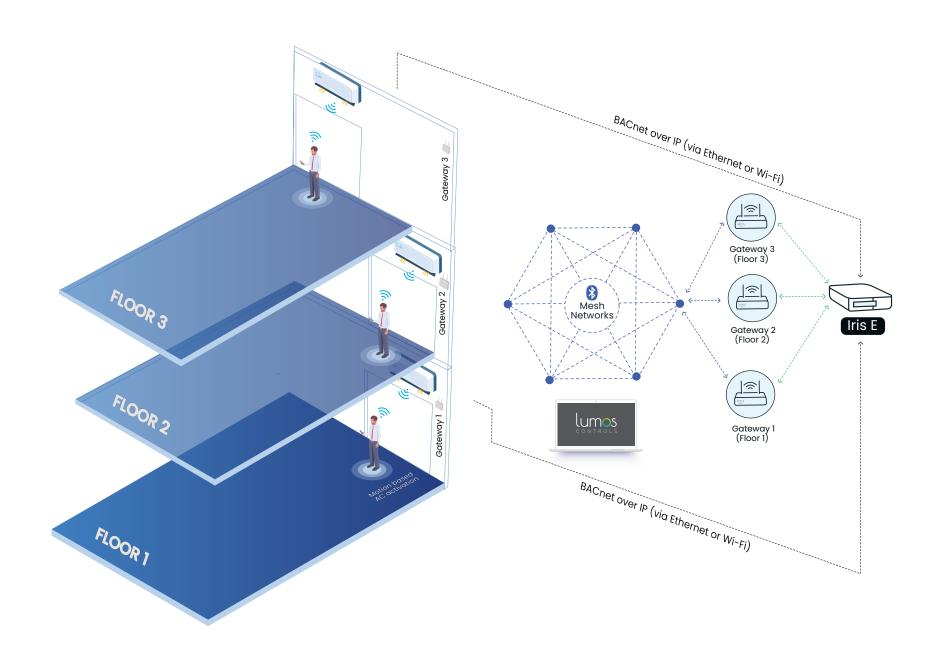
#### 1). For BACnet Protocols

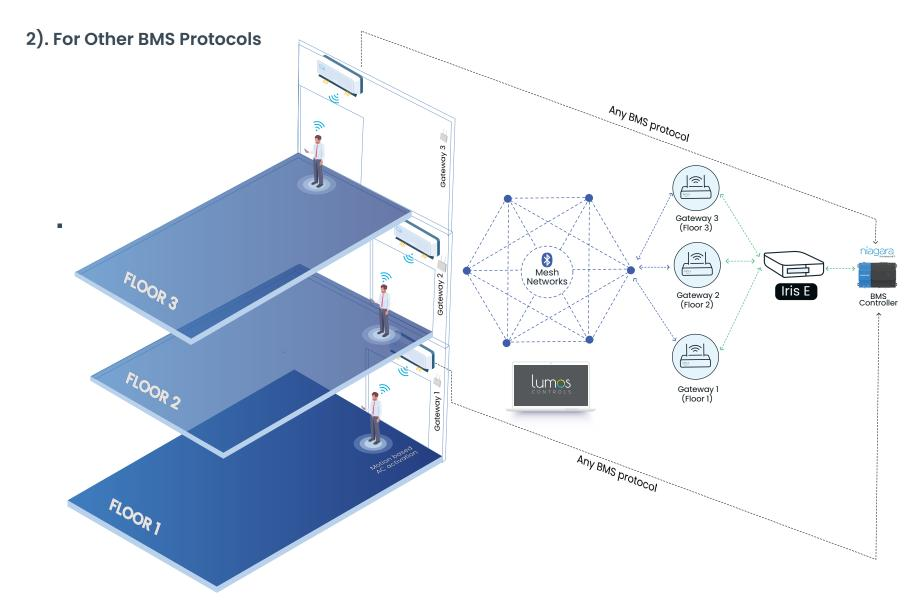




# Iris E application diagram

1). For BACnet Protocols





# Items included in the package box

Iris EUser manualAdapterScrews

# **Ordering information**

Product Code	Product Name	Product Description	Communication	Voltage Rating
WED-W-E	Iris E	Edge Gateway	WiFi or Ethernet	5VDC/3A





20321 Lake Forest Dr D6, Lake Forest, CA 92630 www.lumoscontrols.com

+1 949-397-9330